8′ 42″, CLASSIC RAIL ASSEMBLY, MOUNTED BETWEEN FIXED POINTS

ECL	DATE	DESCRIPTION
0		RELEASE

BOM:

TOP RAIL: R0T38

BTM RAIL: R0B38

TOP STEEL: RTS03

BTM STEEL: RBS03

BALUSTERS: B0R52

CONNECTORS & ADAPTERS:

-LINE CONNECTORS:
R0WB2 (TOP AND BTM)

-22½° ANGLE ADAPTER: A0AL1

-45° ANGLE ADAPTER: A0AL2

-6in. ROUND ADAPTER: A0AL3

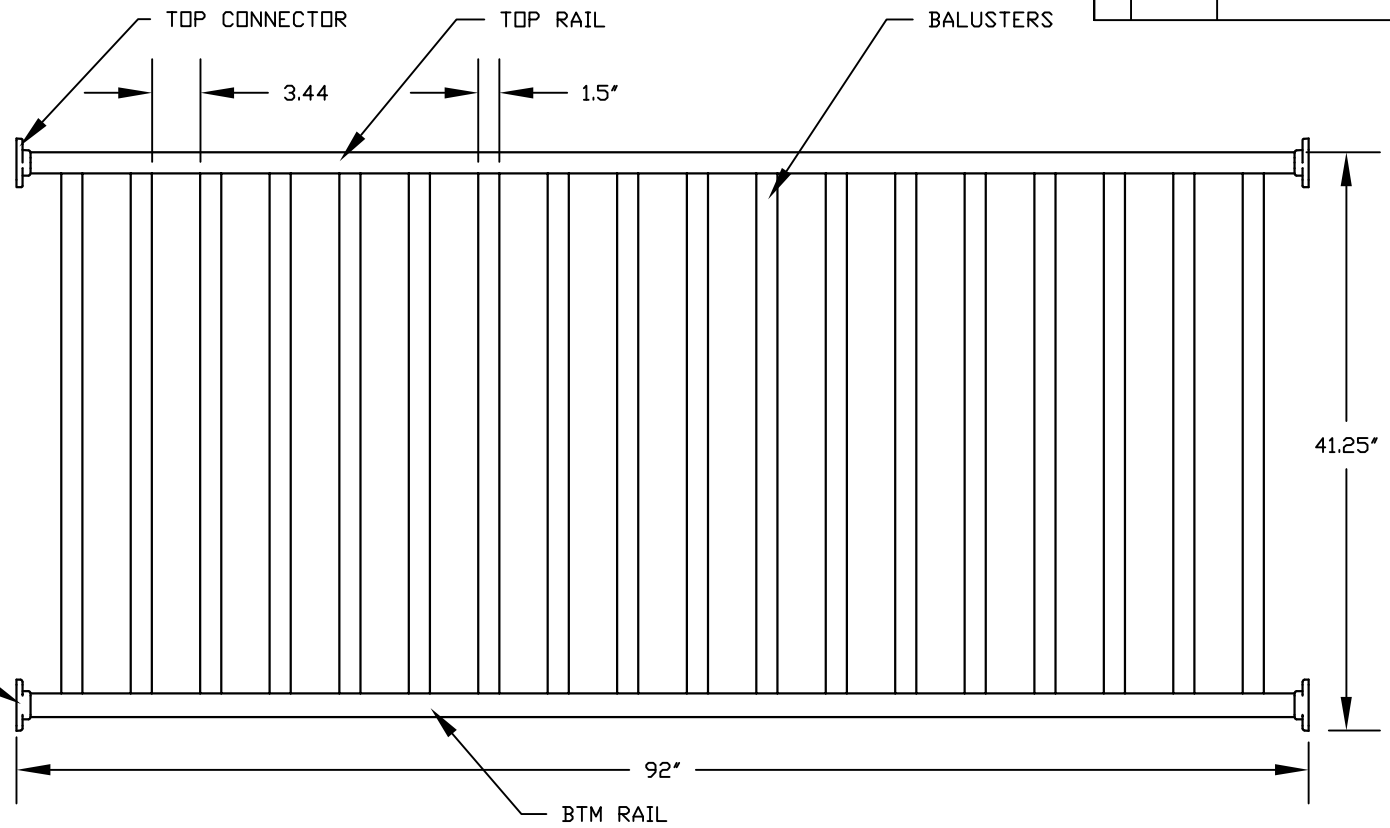

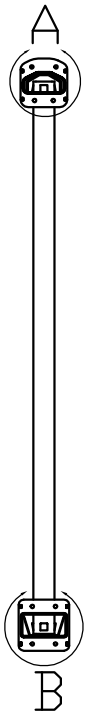

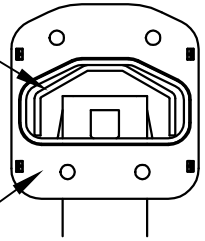

VIEW A

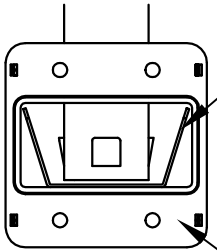

VIEW B

NOTES:	DAUGHTER PARTS: / SISTER PARTS:	PARENT PART:	PROJECT: RAIL ASSEMBLIES	PART NAME: 8′ 42″, ASSEMBLY	PART NUMBER:
				LENGTH:	SHORT NAME:
		PART WEIGHT:	PART VOLUME:	GENERAL RADIUS:	GENERAL DRAFT:
	DO NOT MODIFY DRAWING REFER TO ORIGINAL ELECTRONIC PART FILE	TOLERANCES	MATERIAL:	GENERAL WALL STOCK:	SHRINKAGE ALLOWANCE:
	CONFIDENTIAL: NOT TO BE DISCLOSED OR REPRODUCED WITHOUT WRITTEN PERMISSION OF GSW THERMOPLASTICS	UNLESS OTHERWISE NOTED X.XXXX″ ±0.0005″ X.XXX″ ±0.005″ X.XX″ ±0.01″ FRACTIONAL ±1/32″ ANGULAR ±1°	C SCALE:	PART FILE NAME:	DRAWING FILE NAME:
	GSW GSW BUILDING PRODUCTS		SHEET NAME:	SHEET NUMBER:	ENGINEERING CHANGE LEVEL:
			DRAWN BY: CARL ROBB	DATE DRAWN: 11-APR-02	PRINT DATE: 11-APR-02